### The Annual Quality Assurance Report (AQAR) of the IQAC

All NAAC accredited institutions will submit an annual self-reviewed progress report to NAAC, through its IQAC. The report is to detail the tangible results achieved in key areas, specifically identified by the institutional IQAC at the beginning of the academic year. The AQAR will detail the results of the perspective plan worked out by the IQAC. (Note: The AQAR period would be the Academic Year. For example, July 1, 2012 to June 30, 2013)

1.

Name of the IQAC Co-ordinator:	Prof. Ajoy Saha		
Mobile:	7909617550		
IQAC e-mail address:	Iqac.sfsmv@gmail.com		
1.3 NAAC Track ID (For ex. MHCO	GN 18879) WBCOGN22982		
1.4 NAAC Executive Committee No. & Date: (For Example EC/32/A&A/143 dated 3-5-2004. This EC no. is available in the right corner- bottom of your institution's Accreditation Certificate)			
1.5 Website address:			
Web-link of the AQAR:	Web-link of the AQAR:		
For ex. h	ttp://www.ladykeanecollege.edu.in/AQAR2012-13.doc		

### 1.6 Accreditation Details

Sl. No.	Cuala	Crada	Grade CGPA	Year of	Validity
51. INO.	Cycle	Grade	COPA	Accreditation	Period
1	1 <sup>st</sup> Cycle	C	1.72	2016	2021(4 <sup>th</sup>
1	I Cycle	Ľ	1.72	2010	November)
2	2 <sup>nd</sup> Cycle				
3	3 <sup>rd</sup> Cycle				
4	4 <sup>th</sup> Cycle				

1.7 Date of Establishment of IQAC:

DD/MM/YYYY

30.04.2013

1.8 Details of the previous year's AQAR submitted to NAAC after the latest Assessment and Accreditation by NAAC ((for example AQAR 2010-11submitted to NAAC on 12-10-2011)

i. AQAR 2010	5-17 Submitted to N	NAAC on 21.12	2.2018	
				MM/YYYY)
				/M/YYYY)
iv. AQAR			(DD/N	/M/YYYY)
1.9 Institutional Statu	S			
University	St	ate Cer	tral Deeme	d Private
Affiliated College	e Ye	es v No		
Constituent Colle	ege Ye	es No	) <b>√</b>	
Autonomous colle	ge of UGC Y	es No	) √	
Regulatory Agenc	y approved Instituti	ion Yes	No No	1
(eg. AICTE, BCI, 1	MCI, PCI, NCI)			
Type of Institution	Co-education	V Me	n Women [	
	Urban	Ru	ral <mark>∨</mark> Tribal [	
Financial Status	Grant-in-aid	√ UC	OC 2(f) V UGC	12B 🗸
	Grant-in-aid +	Self Financing	Totally Se	lf-financing
1.10 Type of Faculty/	Programme			
Arts	/ Science	Commerce	Law	PEI (Phys Edu)
TEI (Edu)	Engineering	Health S	Science	Management
Others (S	pecify)			
1.11 Name of the Aff	iliating University	(for the Colleg	es) The Univer	sity of Burdwan
	2	. 0	·	

1.12 Special status conferred by Central/ State Government-- UGC/CSIR/DST/DBT/ICMR etc: NA

Autonomy by State/Central Govt. / University	ity	
University with Potential for Excellence		UGC-CPE
DST Star Scheme		UGC-CE
UGC-Special Assistance Programme		DST-FIST
UGC-Innovative PG programmes		Any other (Specify)
UGC-COP Programmes		

# 2. IQAC Composition and Activities

2.1 No. of Teachers	05
2.2 No. of Administrative/Technical staff	01
2.3 No. of students	01
2.4 No. of Management representatives	Nil
2.5 No. of Alumni	01
2. 6 No. of any other stakeholder and	Nil
community representatives	
2.7 No. of Employers/ Industrialists	Nil
	[]
2.8 No. of other External Experts	02
2.9 Total No. of members	10

02

2.10 No. of IQAC meetings held

2.11 No. of meetings with various stakehol	olders: No. Faculty
Non-Teaching Staff Students	Alumni Others
2.12 Has IQAC received any funding from	n UGC during the year? Yes $\square$ No $\checkmark$
If yes, mention the amount	

2.13 Seminars and Conferences (only quality related)

(i) No. of Seminars/Conferences/ Workshops/Symposia organized by the IQAC

Total Nos.	1     International     0     National     0     State     1     Institution Level     0
(ii) Themes	E-Learning: Challenges & Prospects
2.14 Significant Activi	ities and contributions made by IQAC

Computer literacy program for teachers and other staff members.

#### 2.15 Plan of Action by IQAC/Outcome

The plan of action chalked out by the IQAC in the beginning of the year towards quality enhancement and the outcome achieved by the end of the year \*

Plan of Action	Achievements
Construction of computer lab and digital library	Work in progress

\* Attach the Academic Calendar of the year as Annexure.

2.15 Whether the AQAR was placed in statutory body Yes  $\sqrt{100}$  No

letter the AQAK was p	$\frac{1}{\sqrt{1}} = \frac{1}{\sqrt{1}} = 1$	
Management v	Syndicate Any other body	
Provide the details of	of the action taken	
Approved by management Committee/ Governing Body for submission		

# Criterion – I <u>I. Curricular Aspects</u>

Level of the Programme	Number of existing Programmes	Number of programmes added during the year	Number of self-financing programmes	Number of value added / Career Oriented programmes
PhD	0			
PG	0			
UG	7			
PG Diploma	0			
Advanced Diploma	0			
Diploma	0			
Certificate	0			
Others	0			
Total	7			
Interdisciplinary				
Innovative				

# 1.2 (i) Flexibility of the Curriculum: CBCS/Core/Elective option / Open options (ii) Pattern of programmes:

Pattern	Number of programmes
Semester	V
Trimester	X
Annual	$\checkmark$

1.3 Feedback from stakeholders* (On all aspects)	Alumni	x	Parents	x	Employers	х	Students	V	
Mode of feedback :	Online	x	Manual	٧	Co-operatir	ng scl	nools (for 1	PEI) ×	

#### \*Please provide an analysis of the feedback in the Annexure

1.4 Whether there is any revision/update of regulation or syllabi, if yes, mention their salient aspects.

NA

#### 1.5 Any new Department/Centre introduced during the year. If yes, give details.

No

# Criterion – II

### 2. Teaching, Learning and Evaluation

2.1 Total No. of permanent faculty	Total	Asst. Professors	Associate Professors	Professors	Others
	30	12	1	0	17(APTT)

2.2 No. of permanent faculty with Ph.D.

2.3 No. of Faculty Positions Recruited (R) and Vacant (V) during the year

Asst.		Assoc12	ite	Profes	sors	Others		Total	
Profes	sors	Profess	ors						
R	V	R	V	R	V	R	V	R	V
	2								

2.4 No. of Guest and Visiting faculty and Temporary faculty 05(Guest) --

2.5 Faculty participation in conferences and symposia:

No. of Faculty	International level	National level	State level
Attended	Nil	Nil	Nil
Presented papers	16	11	Nil
Resource Persons	1	Nil	Nil

2.6 Innovative processes adopted by the institution in Teaching and Learning:

Computerized class teaching, Seminar presentation, Group discussion, open book exam system

2.7 Total No. of actual teaching days during this academic year

236

2.8 Examination/ Evaluation Reforms initiated by the Institution (for example: Open Book Examination, Bar Coding, Double Valuation, Photocopy, Online Multiple Choice Questions)

**Open Book Examination** 

2.9 No. of faculty members involved in curriculum restructuring/ revision/ syllabus development as member of Board of Study/Faculty/Curriculum Development workshop

2.10 Average percentage of attendance of students

75%

2.11 Course / Programme wise distribution of pass percentage:

Title of the Total no. of students		Division					
Programme	appeared	Distinction	Ι	II	III	Pass %	
Honours Course	76	N.A	5	62		88.15	
General Course	167	N.A		41	52	55.67	

2.12 How does IQAC Contribute/Monitor/Evaluate the Teaching & Learning processes:

IQAC provide inspiration to the faculties of the respective departments to innovate new methods and use of modern equipments to ensure quality teaching.

2.13 Initiatives undertaken towards faculty development

Faculty / Staff Development Programmes	Number of faculty benefitted
Refresher courses	1
UGC – Faculty Improvement Programme	0
HRD programmes	1
Orientation programmes	0
Faculty exchange programme	0
Staff training conducted by the university	0
Staff training conducted by other institutions	0
Summer / Winter schools, Workshops, etc.	0
Others	2

#### 2.14 Details of Administrative and Technical staff

Category	Number of Permanent Employees	Number of Vacant Positions	Number of permanent positions filled during the Year	Number of positions filled temporarily
Administrative Staff	Nil		Nil	
Technical Staff	Nil		Nil	

# Criterion – III

### 3. Research, Consultancy and Extension

3.1 Initiatives of the IQAC in Sensitizing/Promoting Research Climate in the institution

The IQAC has encouraged teachers to take part in different Faculty Inuction Programmes, Refresher Courses, Seminars and Conferences. It has also motivated the stakeholders to publish their writings in different journals or books.

#### 3.2 Details regarding major projects :

	Completed	Ongoing	Sanctioned	Submitted
Number	0	0	0	0
Outlay in Rs. Lakhs				

#### 3.3 Details regarding minor projects :

	Completed	Ongoing	Sanctioned	Submitted
Number	0	0	0	0
Outlay in Rs. Lakhs				

#### 3.4 Details on research publications:

	International	National	Others
Peer Review Journals		12	
Non-Peer Review Journals			
e-Journals	1		
Conference proceedings			

3.5 Details on Impact factor of publications:

Range	A
Range	1

Average

h-index

Nos. in SCOPUS

3.6 Research funds sanctioned and received from various funding agencies, industry and other organisations

Nature of the Project	Duration Year	Name of the funding Agency	Total grant sanctioned	Received
Major projects				
Minor Projects				
Interdisciplinary Projects				
Industry sponsored				
Projects sponsored by the University/ College				
Students research projects (other than compulsory by the University)				
Any other(Specify)				
Total				

3.7 No. of books published	li)W	ith ISE	BN No.	2	C	hapters in	n Edited B	ooks	6	
	ii) W	ithout	ISBN No	0.						
3.8 No. of University Depa	artment	s receiv	ving fund	ds from :	NA					
	UGC- DPE	SAP		CAS [			OST-FIST OBT Sche		ds	
3.9 For colleges	Auton INSPI			CPE [ CE [			OBT Star S			-
3.10 Revenue generated th	rough c	consulta	ancy	No						
3.11 No. of conferences		Leve		Internatio	nal	Nationa	l State	Univ	versity	College
organized by the Institu	ution	Numb Spons agenc	soring							
3.12 No. of faculty served	as expe	erts, cha	airpersor	ns or resour	rce p	ersons	Nil			
3.13 No. of collaborations		Ir	nternatio	nal Nil	Na	tional	Nil	Any o	ther	Nil
3.14 No. of linkages create	d durir	ng this y	year	No					L	
3.15 Total budget for resea	arch for	curren	t year in	lakhs: NA						
From Funding agency	NA		From	Manageme	nt of	f Univers	ity/Colleg	e NA	4	
Total	NA		]							
3.16 No. of patents receiv	ed this	vear	T				N	1		
		, - <del></del>	Type Nationa	of Patent		pplied	1	mber NA		
		-				branted Applied		NA NA		
		ŀ	Internat	ional	C	Granted	1	NA		
			Comme	rcialised		Applied Franted		NA NA		

NA

#### 3.17 No. of research awards/ recognitions received by faculty and research fellows Of the institute in the year

Total	International	National	State	University	Dist	College
Nil						

3.18 No. of faculty from the Institution who are Ph. D. Guides and students registered under them

Nil	
Nil	


3.19 No. of Ph.D. awarded by faculty from the Institution

3.20 No. of Research scholars receiving the Fellowships (Newly enrolled + existing ones)

JRF	Nil	SRF	Nil	Project Fellows	Nil	Any other	Nil
		•				1	

Nil


3.21 No. of students Participated in NSS events:



3.22 No. of students participated in NCC events:

	University level	56	State level	22
	National level	06	International level	Nil
3.23 No. of Awards won in NSS:				
	University level	Nil	State level	Nil
	National level	Nil	International level	Nil
3.24 No. of Awards won in NCC:				
	University level	02	State level	Nil
	National level	Nil	International level	Nil

3.25 No. of Extension activities organized



3.26 Major Activities during the year in the sphere of extension activities and Institutional Social Responsibility

- International Literacy Day (Pre-Schooling of Children \Programme): 08/09/2018
- NSS Day: Adopted Village Rally : 24/09/2018
- NSS Special Camping Programme held from 18/03/19 24/03/19.
- AIDS Awareness programme: Seminar on AIDS Education: 01/12/2018
- National Youth Day Observation: 12/01/2019
- International Women's Day Observation: 08/03/2019
- Blood Donation and Health Check-up Camp: 23/11/2018
- Poster-making competition by cadets: 07/12/2018
- Social Awareness Programme on Cashless Transactions and Uses of Toilet: 15/03/2019
- Tree Plantation Ceremony: 18/08/2018

### **Criterion – IV**

### 4. Infrastructure and Learning Resources

4.1 Details of increase in infrastructure facilities:

Facilities	Existing	Newly created	Source of Fund	Total
Campus area	27559.21sqm	NA	Own	
Class rooms	15	Nil	MP LAD, Higher Education (Govt. Of West Bengal )	15
Laboratories	1	Nil	Higher Education, Govt. Of West Bengal	1
Seminar Halls	1	Nil	Higher Education, Govt. Of West Bengal	1
No. of important equipments purchased ( $\geq$ 1-0 lakh) during the current year.	05	Nil	UGC	
Value of the equipment purchased during the year (Rs. in Lakhs)		Nil	UGC, Higher Education, Govt. Of West Bengal	
Others				

#### 4.2 Computerization of administration and library

Computerization of administration and library has been done and the process is going on for further improvement

#### 4.3 Library services:

	Existi	ing	Newl	y added	Total		
	No.	Value	No.	Value	No.	Value	
Text Books	13144	920000.00	07	1450	13151	921450.00	
Reference	1272	194735.00			1272	194735.00	
Books							
e-Books							
Journals	04	723.00	04	1306	04	2029.00	
e-Journals	N-List	5900.00	N-List	5900	NLIST Services	5900	
Digital Database							
CD & Video							
Others (specify)	01 (Career 360)	300.00		300.00	01 (Career 360)	600.00	

#### 4.4 Technology up gradation (overall)

	Total Computers	Computer Labs	Internet	Browsing Centres	Computer Centres	Office	Depart- ments	Others
Existing	17	3	5			6	4	4
Added								
Total								

4.5 Computer, Internet access, training to teachers and students and any other programme for technology up-gradation (Networking, e-Governance etc.)

Nil

- 4.6 Amount spent on maintenance in lakhs:
  - i) ICT
    ii) Campus Infrastructure and facilities
    iii) Equipments
    iv) Others
    89587
    Total: 338534

# Criterion – V 5. Student Support and Progression

5.1 Contribution of IQAC in enhancing awareness about Student Support Services

\* Planning & designing development programs & implementation of such programs

\* Wide publicity for plastic free zone, afforestation program

\* IQAC has developed a system of giving wide publicity to student support services through notification (online & offline)

\* Separate support service tab in the Website for students' admission

5.2 Efforts made by the institution for tracking the progression

Continuous evaluation and counselling of the students Universal enrolment as alumni

5.3 (a) Total Number of students	UG	PG	Ph. D.	Others
	1113			
(b) No. of students outside the state	e	Nil		
(c) No. of international students		Nil		
(d) Demand ratio %	Drop of	ut %	ó	
Men No % Women		No	) %	

	Last Year (2017-18)				This Year (2018-19)						
General	SC	ST	OBC	Physically Challenged	Total	General	SC	ST	OBC	Physically Challenged	Total
524	195	3	356			552	208	12	341		1130

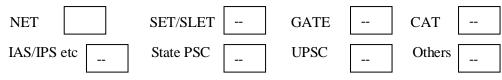
5.4 Details of student support mechanism for coaching for competitive examinations (If any)

Personal counselling by the faculty

Career counselling by the cell concerned

No. of student beneficiaries

5.5 No. of students qualified in these examinations



5.6 Details of student counselling and career guidance

Student counselling and career guidance done weekly

No. of students benefitted

#### 5.7 Details of campus placement: NA

	On campus				
Number of Organizations Visited	Number of Students Participated	Number of Students Placed	Number of Students Placed		

#### 5.8 Details of gender sensitization programmes



#### 5.9 Students Activities

5.9.1 No. of students participated in Sports, Games and other events

	State/ University level	Nil	National level	Nil	International level	Nil
	No. of students participa	ated in cu	ltural events			
	State/ University level	Nil	National level	Nil	International level	Nil
5.9.2	No. of medals /awards w	von by stu	idents in Sports,	Games and	d other events	
Sports:	State/ University level	Nil	National level	Nil	International level	Nil
Cultural	l: State/ University level	Nil	National level	Nil	International level	Nil

#### 5.10 Scholarships and Financial Support

	Number of students	Amount	
Financial support from institution	157	52100	
Financial support from government	902	Direct transfer to the account of beneficiary	
Financial support from other sources	Nil	Nil	
Number of students who received International/ National recognitions	Nil	Nil	

5.11 Student organised / initiatives

Fairs	: State/ University level	Nil	National level	Nil	International level	Nil
Exhibiti	on: State/ University level	Nil	National level	Nil	International level	Nil
5.12 N	Io. of social initiatives unde	rtaken by	the students			

5.13 Major grievances of students (if any) redressed: Drinking Water, Canteen facilities

# **Criterion – VI**

# 6. Governance, Leadership and Management

6.1 State the Vision and Mission of the Institution

S.F.S. Mahavidyalaya is highly committed to the noble cause of enlightening the poor and backward students both academically and socially. As most of the students are first generation learners, the teachers of this college adopt a liberal dynamic and student-friendly mode of teaching. The students are provided with Smart Class Room, Reading Room facilities and they are constantly under the careful monitoring of the teachers. The backward students are coached with special care through the Remedial Coaching and Career & Counselling Classes. The Career & Counselling cell of this college not only provide constant guidance to students regarding their better career opportunities but also takes care to mould the all round personality of them. Overall, the institution tries to develop the all round personality of the students.

6.2 Does the Institution has a management Information System

No, however, all the information is made available to the management at the time of G.B. Meeting.

- 6.3 Quality improvement strategies adopted by the institution for each of the following:
  - 6.3.1 Curriculum Development

	NA
6.3.	2 Teaching and Learning
	Smart class room teaching Students' feedback Career counselling Distribution of study materials

#### 6.3.3 Examination and Evaluation

Regular Class Test Seminar Presentation on selected topics by students Open Book Examination

6.3.4 Research and Development

Publication of different articles and chapters in reputed Journals and books from time to time.

6.3.5 Library, ICT and physical infrastructure / instrumentation

Installation of local library management software Purchasing of iron book rack for shelving Purchasing of periodicals, magazines and journals

6.3.6 Human Resource Management

Motivational Sessions, Extension of welfare services and activities.

- 6.3.7 Faculty and Staff recruitment
- 6.3.8 Industry Interaction / Collaboration

NO

6.3.9 Admission of Students

On-line admission according to merit.

	Teaching	
6.4 Welfare schemes for	Non teaching	
0.4 wehate schemes for	Students	Financial & academic support to financially weak students through concession of tuition fees
6.5 Total corpus fund generated		
6.6 Whether annual financial audit has been done Yes $\vee$ No		

6.7 Whether Academic and Administrative Audit (AAA) has been done?

Audit Type	External		Internal		
	Yes/No	Agency	Yes/No	Authority	
Academic	No	No	No	No	
Administrative	No	No	No	No	

6.8 Does the University/ Autonomous College declare results within 30 days?

For UG Programmes	Yes		No	٧	]
For PG Programmes	Yes	NA	N	0	NA

6.9 What efforts are made by the University/ Autonomous College for Examination Reforms?

NA

6.10 What efforts are made by the University to promote autonomy in the affiliated/constituent colleges?

No effort has been taken so far

6.11 Activities and support from the Alumni Association

Organization of social awareness programmes like literacy campaigning, environmental awareness programme etc.

6.12 Activities and support from the Parent – Teacher Association

Parent-Teacher meeting has been organised. Parents are informed about the performance of their wards (mainly attendance of the classes and percentage of marks obtained in the class tests). Parents also pointed out the problems of their wards.

- 6.13 Development programmes for support staff
  - Annual enhancement of monthly allowance
  - Involvement in academic works like admission, library work examination etc.

6.14 Initiatives taken by the institution to make the campus eco-friendly

- Plantation
- Periodic cleaning up of the college campus
- Banning of plastic substances in the institution

# Criterion – VII

### 7. Innovations and Best Practices

- 7.1 Innovations introduced during this academic year which have created a positive impact on the functioning of the institution. Give details.
  - Literary & Cultural Competition among the students
  - Felicitation ceremony and distribution of prizes for meritorious students securing highest marks in every Department, particularly in Honours Courses
- 7.2 Provide the Action Taken Report (ATR) based on the plan of action decided upon at the beginning of the year

Planned for	Action
* Uploading teaching modulus	Executed
* Smart classes with PPT presentation	Executed
* Uploading teachers' profile	Executed

7.3 Give two Best Practices of the institution (please see the format in the NAAC Self-study Manuals)

- Enrichment of cultural activities among students through different literary and cultural competitions
- Environmental and Social awareness programs

\*Provide the details in annexure (annexure need to be numbered as i, ii, iii)

#### 7.4 Contribution to environmental awareness / protection

Various Social Awareness Programmes like Cleaning up of the college campus, Plantation, Literacy, Health & Hygienic, Yoga etc. By N.S.S. & N.C.C. of this college. 7.5 Whether environmental audit was conducted?



7.6 Any other relevant information the institution wishes to add. (For example SWOT Analysis)

The institution is established in a rural & remote area. Most of the students come from financially backward family & from minority community and belong to the generation of first learners.

#### 8. Plans of institution for next year

• Starting the construction of separate department for Sanskrit and Philosophy

\*\*\*


- Initiative for academic audit
- Initiative for environmental audit



Dr. Ajoy Saha

Name

Signature of the Coordinator, IQAC



Signature of the Chairperson, IQAC

#### Annexure I

#### Abbreviations:

CAS	-	Career Advanced Scheme
CAT	-	Common Admission Test
CBCS	-	Choice Based Credit System
CE	-	Centre for Excellence
СОР	-	Career Oriented Programme
CPE	-	College with Potential for Excellence
DPE	-	Department with Potential for Excellence
GATE	-	Graduate Aptitude Test
NET	-	National Eligibility Test
PEI	-	Physical Education Institution
SAP	-	Special Assistance Programme
SF	-	Self Financing
SLET	-	State Level Eligibility Test
TEI	-	Teacher Education Institution
UPE	-	University with Potential Excellence
UPSC	-	Union Public Service Commission

\*\*\*\*\*